

## **NOAA FISHERIES**

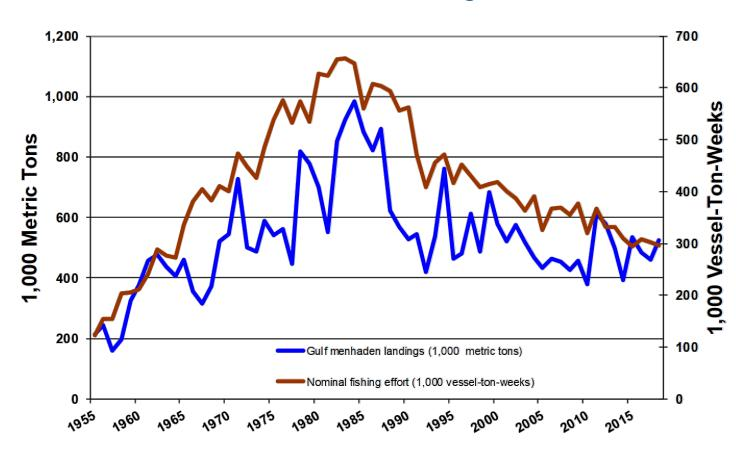
Ray Mroch Sustainable Fisheries Branch NMFS Beaufort Laboratory Beaufort, NC

GSMFC Spring Meeting New Orleans, Louisiana March 19, 2019

# Review of the 2018 Gulf Menhaden Fishery and Forecast for the 2019 Fishing Season



# Historical Landings and Nominal Fishing Effort





## Final Landings for the 2018 Gulf Menhaden Fishing Season

- 525,635 metric tons, or 1,729 million standard fish
  - Increase of <u>14.1%</u> from 2017 (460,707 mt)
  - Increase of <u>10.8%</u> from previous 5-yr average (474,322 mt)





### 2018 Gulf Menhaden Season

- Three menhaden factories active in the northern Gulf of Mexico in 2018:
- Moss Point, MS; Empire, LA; and Abbeville, LA
- Wetter-than-average spring
  - High river/nutrient flow
- Average Gulf of Mexico Hypoxic Zone
- Active hurricane season
  - Two active tropical cyclones in Gulf of Mexico



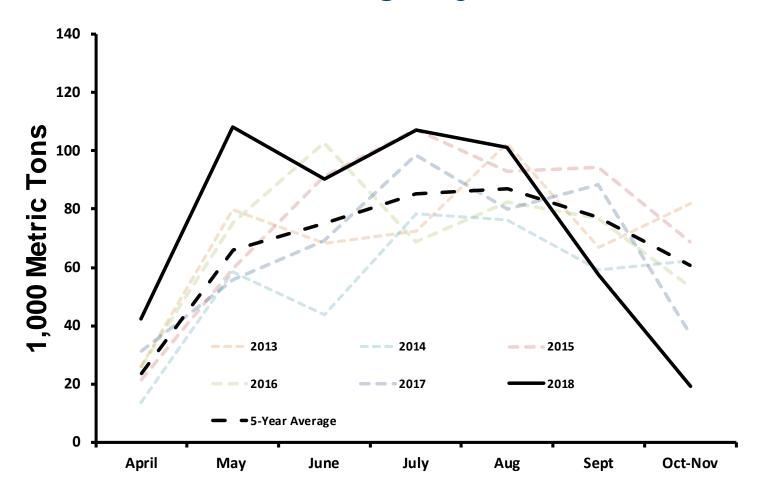
## 2018 Landings by Month

Month	Landings (Metric tons)
April	42,293
May	108,041
June	90,348
July	107,153
August	101,233
September	57,423
Oct./Nov.	19,144
Total	525,635





## 2018 Landings by Month





## **Vessel Participation in 2018**

- 33 vessels fished in 2018
  - 28 regular factory vessels
  - Five run boats
- 296,700 vessel-ton-weeks in 2018
  - Decreased 1% from 2017 (301,300 vessel-ton-weeks)





### Age Compositions in 2018 by Port

from preliminary catch-at-age matrix

- Critical equipment failure at the beginning of the 2018 fishing season
- Menhaden Program updates already underway
- Data collection complete
- Preliminary results show:
  - High agreement between methods
  - Low Average Percent Errors (APE)



# How do 2018 landings compare to the March 2018 Forecast?

2018 Final Landings

525,635 mt

March 2018 Forecast

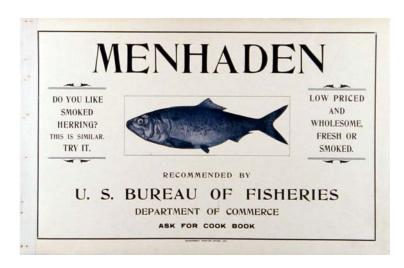
423,000 mt w/ 301,000 v-t-wks of nominal effort

Actual landings 24% higher

"Hindcast" for 2018

441,314 mt w/ 296,700 v-t-wks of nominal effort

Actual landings 19% higher





#### 2019 Gulf Menhaden Forecast

- For 2019, we expect:
  - As in 2019, three factories active: Moss Point, Empire, and Abbeville
  - 33 vessels: 27 regular factory vessels, up to 5 run boats, and one bait boat
  - We estimate 291,300 vessel ton weeks of nominal fishing effort in 2019
  - Forecast for 2019 landings of 454,000 mt
    - w/ 80% CI of 334,000 and 574,000 mt



#### 2019 Gulf Menhaden Forecast, continued

 Forecast Report available end of this week at NMFS Fishery Market News website:

https://www.st.nmfs.noaa.gov/commercial-fisheries/market-news/index

- Note to Industry:
  - Blank CDFR forms and Guidebooks to be sent to the fish factories next week.

